



ABCO Subsea

Proven technology below and beyond

ABCO Subsea


Since 1981, we've saved our clients millions of dollars in downtime with our proven product lines and problem-solving innovations. From a BOP stack all the way up to the inside of a derrick, ABCO Subsea has manufactured products that increase efficiency and decrease expenses to help you bring energy to the world.





Vertebrae Bend Restrictors


For the past 30 years, ABCO Subsea has manufactured hundreds of sturdy VBR assemblies made of polyurethane, steel or a hybrid combination of the two materials.



Clamps

Our clamping systems are installed on more than 100 offshore rigs and provide constant reliability in some of the world's harshest conditions.

- Pod hose clamps
- Umbilical clamps
- MUX clamps
- Derrick clamps
- Custom clamps



Hydraulic Valves

ABCO Subsea designed and patented the first Multi-Input Shuttle Valve more than three decades ago. Today, the company is one of the world's leading providers of BOP shuttle valves to the offshore industry.

ABCO Subsea

A family-owned company, ABCO Subsea is now a multimillion dollar corporation with products on over 100 drilling rigs around the globe. Our customer list includes all of the major drilling operators and drilling contractors around the world.



Engineered Solutions

We take pride in being able to design custom devices for particularly challenging situations. Some of our recent engineering triumphs have included:


- A Topside Umbilical Termination Assembly designed to interface between an umbilical and a hydraulic control system
- An Anti-Rotation Clamp Base that prevents wire rope from coiling around an umbilical under tension
- A Hydraulic Power Unit to deliver control fluids to subsea stacks and topside controls



Custom-built Umbilical Management

Our roller sheaves and arch supports are installed on dozens of rigs around the world, each custom designed to meet a client's specific umbilical requirements.





A/R CLAMP BASE

Axially Rotating Clamp Bases grip a wire rope and allow the wire rope to rotate under the application of longitudinal tension. The A/R Clamp Base enables free movement of umbilicals in alternating currents without entanglement, and allows for clear rotation between sub-assemblies. The A/R Clamp Base is made of stainless steel and aluminum bronze.

ABCO Subsea developed the A/R Clamp Base in support of a client challenged by a wire rope becoming coiled around an umbilical during deployment.

Advantages:

- Common tooling torque wrench socket is identical to clamps
- Secure over-water handling
- Full rotation under full load
- No loose parts








7108 West Little York Road Houston, Texas 77040 713.871.8020 sales@ABCOSubsea.com

A/R CLAMP BASE Technical Data

| | AR-3 (100) | AR-3 (175) | |
|-------------------|---------------------------------|---------------------------|--|
| Weight in Air: | 15.4 lbs (6.98 kg) | 19.5 lbs (8.84 kg) | |
| Weight in Water: | 13.7 lbs (6.21 kg) | 17.2 lbs (7.80 kg) | |
| Length: | 9.1" (231.14 mm) | 9.1" (231.14 mm) | |
| Width: | 4.9" (124.46 mm) | 4.9" (124.46 mm) | |
| Height: | 3.5" (88.9 mm) | 4.35" (107.95 mm) | |
| Cable Size Range: | 0.75 – 1.75" (19.05 – 44.45 mm) | 1.5 – 2" (38.1 – 50.8 mm) | |

| AR CLAMP BASE BODY | |
|-----------------------|-----------------------------|
| Material Designation | 316-L Stainless Steel |
| Manufacturing Process | Lost Wax Investment Casting |

| FASTNERS | |
|-----------------------|-------------------------|
| Material Designation | 316 – L Stainless Steel |
| Manufacturing Process | Cold Formed |





BEND STIFFENERS


Bend Stiffeners are used on umbilicals, cables and flexible pipe where dynamic loading creates a need for constant dynamic protection. Bend Stiffeners are made of polyurethane and may incorporate a metal insert or flange.

Advantages:

- Custom built to your application
- High durability
- Cost effective solution for dynamic load exposure

ABCO Subsea designs and manufactures Bend Stiffeners in any diameter and any length.







7108 West Little York Road Houston, Texas 77040 713.871.8020 sales@ABCOSubsea.com

BEND STIFFENERS Technical Data


| Material Designation: | Ether-based Polyurethane |
|-----------------------|--------------------------|
| Durometer: | 50A – 70D |
| Specific Gravity: | 1.04 – 1.60 |



CLAMP RACKS

ABCO Subsea's Clamp Rack System allows customers to protect and manage clamps on a rig while also improving operational efficiencies. Clamp Racks come with a built-in storage compartment to hold wrenches, hoses, fasteners and other equipment used in the proper installation of ABCO Subsea's clamps. An air regulator allows for rig air to be brought to the rack, then regulated down to the proper pressure so that clamps are not over-torqued. Each rack comes with two 50' air hoses and two air ratchets.







7108 West Little York Road Houston, Texas 77040 713.871.8020 sales@ABCOSubsea.com

CLAMP RACKS Technical Data



Air Regulator Data:

| Inlet Pressure Range | 0-125 psig | |
|------------------------|-------------------------------------|--|
| Quick Disconnect Inlet | 1/2" | |
| Supply Outlet Range | 60-100 psi (30-60 ft-lbf of torque) | |

Structural Data:

| Clamp Rack Material | | Carbon Steel | |
|---------------------|-------------------|-----------------------------|--|
| Paint | | 3-Coat Epoxy | |
| | Welding Standards | AWS D 1.1 or ASME Section 8 | |



HSDW CLAMP

HSDW (High Strength Deep Water) Clamps are developed to meet the deepwater BOP control requirements of multiplex and hydraulic hot line installation on drilling risers. These clamps provide up to a sustained tension of 2000-lbf without inducing jacket slip or damaging the umbilical in the grip process. HSDW Clamps are made from stainless steel shells with customizable nitrile inserts and can be secured to a variety of mounting options.

Available in customizable sizes:

- A 2" HSDW Clamp that can hold up to 2 lines with a maximum line diameter of 2"
- A 3" HSDW Clamp that can hold up to
 3 lines with a maximum line diameter of 3"
- A double-decker HSDW Clamp that can hold up to
 4 lines with a maximum line diameter of 2"







7108 West Little York Road Houston, Texas 77040 713.871.8020 sales@ABCOSubsea.com

HSDW CLAMP Technical Data



ABCO Subsea manufactures HSDW clamps in two sizes to accommodate nominal 2" and 3" lines. A Double-Decker HSDW Clamp is also available and can hold up to four lines. Generally, these clamps have a grip strength up to 2,000 lbf.

| | 2" HSDW Clamp | 3" HSDW Clamp | Double Decker HSDW Clamp |
|-----------------------|-------------------|--------------------|--------------------------|
| Weight in Air: | 10 lbs. (4.5 kg) | 12.6 lbs. (5.7 kg) | 13.57 lbs. (6.2 kg) |
| Weight in Water: | 7.7 lbs. (3.5 kg) | 8.9 lbs. (4.0 kg) | 9.91 lbs. (4.5 kg) |
| Length: | 7.05" (179.1 mm) | 8.3" (210.8 mm) | 7.95" (201.9 mm) |
| Width: | 5.3" (134.6 mm) | 5.3" (134.6 mm) | 5.3" (134.6 mm) |
| Height: | 4.6" (116.8 mm) | 5.4" (137.2 mm) | 6.4" (162.6 mm) |
| Pipe Size Range: | 4" OD to 6.75" OD | 4" OD to 6.75" OD | 4" OD to 6.75" OD |
| # of Lines per Clamp: | 1 or 2 | 1, 2, or 3 | up to4 |
| Max Line OD: | 2.0" (50.8 mm) | 3.0" (76.2 mm) | 2" (50.8 mm) |

| CLAMP SHELL AND MOUNTING BRACKETS | | |
|-----------------------------------|-----------------------------|--|
| Material Designation | 316 – L Stainless Steel | |
| Manufacturing Process | Lost Wax Investment Casting | |
| Tensile (min.) | 81,000 psi | |
| Yield (min.) | 42,000 psi | |
| Elongation at break | 50% | |

| FASTENERS | |
|-----------------------|-------------------------|
| Material Designation | 316 – L Stainless Steel |
| Manufacturing Process | Cold Formed |
| Tensile (min) | 85,000 psi |
| Yield (min) | 45,000 psi |
| Elongation at break | 50% |

| RUBBER INSERTS | |
|-----------------------|--------------------------|
| Material Designation | Nitrile Butadiene Rubber |
| Manufacturing Process | Injection Molded |
| Elongation at break | 440% |

MOUNTING OPTIONS

DOUBLE U-BOLT

- Urethane protection available
- Custom built to any size pipe



SADDLE BRACKETS

- 4"-6" with custom sizes available
- 316-L Stainless Steel
- Modular interface







- Custom built based on cable size
- 316-L Stainless Steel





7108 West Little York Road Houston, Texas 77040 713.871.8020 sales@ABCOSubsea.com



POLYURETHANE VERTEBRAE BEND RESTRICTORS



ABCO Subsea has manufactured and sold more than 1,200 Vertebrae Bend Restrictor (VBR) assemblies over the past 30 years. VBRs are available in polyurethane, steel or a hybrid combination of both materials. Polyurethane VBRs can accommodate lines with outside diameters ranging from 1/2" to 12" and steel VBRs can accommodate lines with outside diameters up to 16".

Advantages:

- Custom designed
- In-house design and verification testing
- · Resistant to biofouling
- Standard ANSI B16.5 flange bolt pattern at interface
- Omni-directional freedom of rotation

Additional Custom Features (Available Upon Request):

• Different colors for line identification

· Hinged with fully retained locking mechanism

• Handling eyes

Gripping segments

• Large bending range segments (only in X-series)

Custom interface adapters



ABCO

7108 West Little York Road
Houston, Texas 77040
713.871.8020
sales@ABCOSubsea.com

POLYURETHANE VERTEBRAE BEND RESTRICTORS Technical Data

* All data below applies to polyurethane vertebrae bend restrictors. ABCO Subsea also manufactures steel VBR assemblies.

Material Specs:

| Material Designation | 70 D or 85 D, Ether-based Polyurethane | |
|-----------------------|--|--|
| Manufacturing Process | Atmospheric Cast | |
| Specific Gravity | 1.16–120 | |
| Standard Color | Yellow | |

Design Parameters for X-Series Vertebrae Bend Restrictor (VBR)

| | X150 | X300 | X4000 | X6000 |
|---------------------------------|------------------------------------|--|--|--|
| Segment Weight in Air Range: | 1 lbf [4.4 N] | ~1.5 lbf [~7 N] | 5 - 8 lbf [22 - 36 N] | 10 - 14 lbf [44 - 62 N] |
| Maximum ID: | 1.6 in. [40.6 mm] | 3.13 in. [79.5 mm] | 4.25 in. [108 mm] | 6.25 in. [159 mm] |
| Segment OD: | 5 in. [127 mm] | 6.5 in. [217 mm] | 8.9 in. [226 mm] | 11.5 in. [292 mm] |
| Segment Pitch Length Range: | 3.7 in. [94 mm] | 3.8 in. [97 mm] | 7.7 in. [196 mm] 11.6 in. [295 mm] 15.4 in. [391 mm] | 9.2 in. [234 mm] 11.1 in. [282 mm] 15.4 in. [291 mm] |
| Flange Interface Options: | 2 in. CL 150 | 4 in. CL 300 | 4 in. CL 150 4 in. CL 300 6 in. CL 300 | 6 in. CL 150 6 in. CL 300 8 in. CL 300 |
| LBR Options: | 30 in. [762 mm] 35 in. [889 mm] | 58 in. [1.5 m] 90 in. [2.3 m] 120 in. [3.0 m] 162 in. [4.1 m] | 40 in. [1 m] 60 in. [1.5 m] 80 in. [2.0 m] | 48 in. [1.2 m] 58 in. [1.5 m] 80 in. [2.0 m] |
| Typical Maximum Static Moment: | 355 ft*lbf [0.48 kN*m] | 1.67 kip*ft [2.26 kN*m] | 1.2 kip*ft [1.6 kN*m] | 1.3 kip*ft [1.8 kN*m] |
| Typical Maximum Dynamic Moment: | 500 ft*lbf [0.68 kN*m] | 2.33 kip*ft [3.17 kN*m] | 1.7 kip*ft [2.3 kN*m] | 1.8 kip*ft [2.5 kN*m] |
| Typical Ultimate Moment: | 875 ft*lbf [1.19 kN*m] | 4.1 kip*ft [5.55 kN*m] | 3 kip*ft [4 kN*m] | 3.2 kip*ft [4.4 kN*m] |

Design Parameters For Standard M-Series Vertebrae Bend Restrictor (VBR)

| | M5 | M7 | M9 | M12 |
|---------------------------------|---------------|---------------|----------------|----------------|
| | 16-39 lbf | 27-66 lbf | 49-88 lbf | 67-127 lbf |
| Segment Weight in Air Range: | [71-174 N] | [120-294 N] | [218-391 N] | [298-565 N] |
| A4. : S | 5.5in. | 7.1 in. | 9.5 in. | 12 in. |
| Maximum Segment ID: | [140 mm] | [180 mm] | [241 mm] | [305 mm] |
| Segment OD: | 13.2 in. | 15.7 in. | 18.4 in. | 22.3 in. |
| Segment OD: | [335 mm] | [399 mm] | [467 mm] | [566 mm] |
| C I Divid I II II D | 8-32 in. | 10-35 in. | 14-39 in. | 16-45 in. |
| Segment Pitch Length Range: | [215-813 mm] | [254-889 mm] | [356-991 mm] | [406-1140 mm] |
| Flange Interface Options: | 8 in. ANSI CL | 8 in. ANSI CL | 10 in. ANSI CL | 12 in. ANSI CL |
| ridiige illielidee Opilolis. | 300 | 300 | 300 | 300 |
| LBR Options: | 63-728in. | 78-777 in. | 92-870 in. | 187-1029 in. |
| | [1.6-18.5 m] | [2.6-19.7 m] | [2.3-22.1 m] | [4.8-26.1 m] |
| Typical Maximum Static Moment: | 19.6 kip*ft | 25.1 kip*ft | 51.4 kip*ft | 95.1 kip*ft |
| | [26.6 kN*m] | [34.1 kN*m] | [69.7 kN*m] | [129 kN*m] |
| Typical Maximum Dynamic Moment: | 29.4 kip*ft | 37.7 kip*ft | 77.1 kip*ft | 142.6 kip*ft |
| | [39.8 kN*m] | [51.1 kN*m] | [104.5 kN*m] | [193.4 kN*m] |
| Turing Hillians Adams of | 40.2 kip*ft | 51.5 kip*ft | 105.4 kip*ft | 190.6 kip*ft |
| Typical Ultimate Moment: | [54.4 kN*m] | [69.8 kN*m] | [142.8 kN*m] | [258 kN*m] |

SB CLAMP

SB (Swing Bolt) Clamps are designed for securing BOP pod umbilicals and other lines. The clamps are wire or pipe mounted. SB Clamps are made from polyurethane shells, customizable nitrile rubber inserts and 316 stainless steel. SB Clamps can secure lines from 1.5"– 6" in diameter.

Advantages:

- Light weight
- Resistant to biofouling
- Durable
- No loose parts
- Common tooling

| Model | Line OD | Grip Strength |
|-------|-------------|----------------------|
| SB-3 | 1.5" – 3.4" | <1,000 lbf |
| SB-4 | 3.4" – 4.5" | <1,200 lbf |
| SB-6 | 4.5" – 6" | <1,600 lbf |







7108 West Little York Road Houston, Texas 77040 713.871.8020 sales@ABCOSubsea.com

SB CLAMP Technical Data





| | SB-3* | SB-4* | SB-6* |
|------------------|--------------------|---------------------|----------------------|
| Weight in Air: | 12.9 lbs (5.85 kg) | 13.46 lbs (6.10 kg) | 17.54 lbs. (7.95 kg) |
| Weight in Water: | 7.2 lbs (3.26 kg) | 9.2 lbs (4.17 kg) | 9.8 lbs. (4.44 kg) |
| Length: | 6.5" (165.1 mm) | 6.7" (170.2 mm) | 6.5" (165.1 mm) |
| Width: | 7.5" (190.5 mm) | 7.7" (195.6 mm) | 9.47" (240.53 mm) |
| Height: | 7.9" (200.66 mm) | 9.4" (238.76 mm) | 11" (279.4 mm) |
| Max Line OD: | 3.4" (86.36 mm) | 4.5" (114.3 mm) | 6" (152.4 mm) |

 $^{{}^{\}star}\text{Measurements}$ include Clamp assembled with an adapter bracket.

| CLAMP SHELL | |
|-----------------------|------------------|
| Material Designation | Polyurethane |
| Manufacturing Process | Atmospheric Cast |

| BRACKETS AND MOUNTING HARDWARE | |
|--------------------------------|-----------------------------|
| Material Designation | 316 – L Stainless Steel |
| Manufacturing Process | Lost Wax Investment Casting |
| Tensile | 81,000 psi |
| Yield | 42,000 psi |
| Elongation | 50% |

| RUBBER INSERTS | |
|-----------------------|------------------------------|
| Material Designation | 60 – 4 Nitrile Rubber |
| Manufacturing Process | Injection/Compression Molded |
| Tensile | 3,200 psi |
| Elongation | 480% |

MULTI-INPUT SHUTTLE VALVES





ABCO Subsea patented the first Multi-Input Shuttle Valves for the offshore industry more than 30 years ago. The valves are manufactured with two to seven input ports.

Advantages:

- Flexible unitization
- Modular design
- 90 degree port orientation
- Efficient piping/hosing options
- Custom interface available (NPT, SAE, Autoclave, UN O-Ring, others)
- API 16 compliant

| Size | Ports | Standard Working pressure* |
|------|-------|----------------------------|
| .25" | 2 – 7 | 6,000 psi |
| .5" | 2 – 7 | 6,000 psi |
| 1" | 2 – 7 | 6,000 psi |
| 1.5" | 2 – 7 | 6,000 psi |

^{*} Higher pressures available

ABCO Subsea offers a recertification program for its valves deployed in the field where customers are welcome to return valves to be re-tested and certified for extended use. ABCO Subsea also provides training courses on the maintenance and assembly of its BOP hydraulic shuttle valves.







7108 West Little York Road Houston, Texas 77040 713.871.8020 sales@ABCOSubsea.com

MULTI-INPUT SHUTTLE VALVES Technical Data



Available Port and Pressure Ratings:

| Port Specification | Size-inch | MAOP-psi | |
|-------------------------------|------------------|----------|--|
| NPT | 1/4 through 1/2" | 4,500 | |
| UN O-Ring | 7/16" | 5,000 | |
| | 3/4" | 5,000 | |
| | 1 through 1 1/2" | 3,000 | |
| SAE Flange 1/2 through 1 1/2" | | 6,000 | |
| Autoclave | 9/16" | 10,000 | |

Flow Coefficient:

| Valve Size | Flow Coefficient |
|------------|------------------|
| 1/4" | 4 |
| 1/2" | 8 |
| 1" | 16 |
| 1-1/2" | 24 |



STEEL VERTEBRAE BEND RESTRICTORS





ABCO Subsea has manufactured and sold more than 1,200 Vertebrae Bend Restrictor (VBR) assemblies over the past 30 years. VBRs are available in polyurethane, steel or a hybrid combination of both materials, and can accommodate lines with outside diameters (OD) ranging from 1/2" to 16." Steel VBRs are normally manufactured to accommodate lines with ODs ranging from 4-16".

Advantages:

• Custom designed for larger load conditions

• In-house design verification and FEA stress analysis

• Cathodic anodes available

• Unique cartilage joint design

• In-house load testing







7108 West Little York Road Houston, Texas 77040 713.871.8020 sales@ABCOSubsea.com

STEEL VERTEBRAE BEND RESTRICTORS Technical Data

| Steel Strength | 36 – 70 ksi yield |
|----------------------|---------------------------------|
| Anode | Aluminum Alloy |
| Subsea Epoxy Coating | 3-part |
| Stress Wafer | 70 – D Ether-based Polyurethane |

